
CARBON-GRAPHITE PRODUCTS

# **Special Graphite**



 Single crystal silicon manufacturing equipment
 Critical plasma testing equipment (JT-60)

 Photographs provided by National Institutes for Quantum and Radiological Science and Technology
 (1)





## **Features of Special Graphite Products**

The demand from the industry over the years has been for carbon with increasingly tighter and stable properties. In this context, Toyo Tanso was the pioneer in our industry in developing "isotropic graphite." This is a graphite material with micro particles and an isotropic structure and properties which created through Cold Isostatic pressing (CIP). Our isotropic graphite products are used across a wide field of industries. These include: the semi-conductor industry, where innovation is rapidly advancing; the environmentally friendly renewable energy industry; the mold industry, where accuracy is such a priority; and the atomic power industry, where high reliability is essential. Our excellence is recognized by our customers, with whom we grow together. The synergistic effect between our exclusive high purity technology and various coating technologies will ensure that in the future too, we use our position as a leading company to continue to unlock the unlimited potential of carbon.

### Isotropic Graphite

Conventional graphite was anisotropic, which limited its use in many applications. However, isotropic graphite in the same cross section direction has no difference in its properties, making a material that is easy to design and use.

### High Reliability

Isotropic graphite is stronger than conventional graphite due to its micro particle structure. This produces a highly reliable material with a small characteristic variation.

### Ultra Heat Resistance

In an inert atmosphere, stable use is possible even in extremely high temperatures of 2,000°C or more. The material has low thermal expansion and a high coefficient of thermal conductivity, giving it excellent thermal shock resistance and heat distribution properties, with low thermal deformation. It also has a special characteristic whereby its strength increases as the atmospheric temperature gets higher up until 2,500°C.

#### Excellent Electrical Conductivity

The high and excellent heat resistance mean graphite is the optimum material for applications such as high temperature heaters.

### Excellent Chemical Resistance


With the exception of some strong oxidizers, it is chemically stable. Graphite can be used stably even in environments that cause some metals to corrode.

### Lightweight and Easy to Machine

The bulk density is low as compared with metallic materialsenabling a lightweight design. In addition, it has excellent mechanical machining properties-facilitating accurate shaping processes. Isotropic Graphite and Anisotropic Graphite

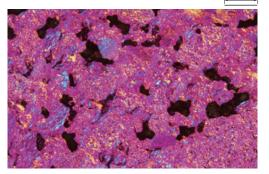
Isotropic High Density Graphite



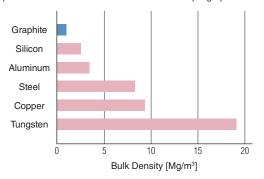


Anisotropic Graphite

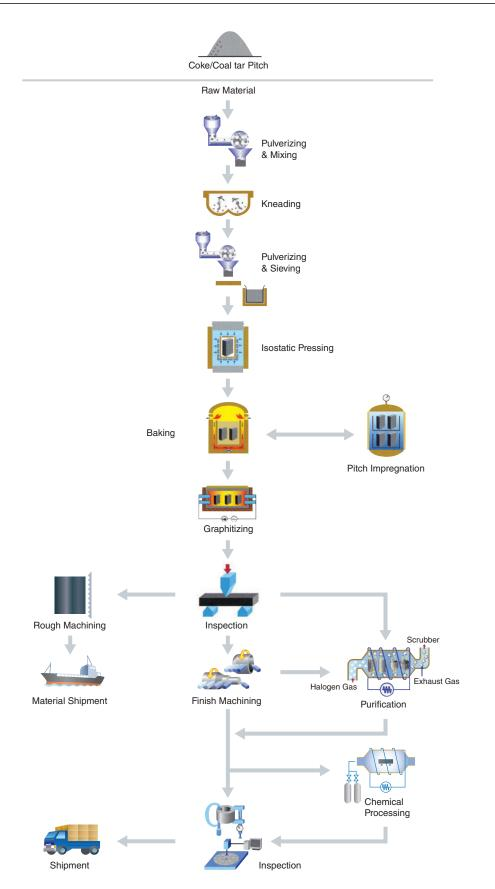
100 µm



Isotropic high density graphite is different from conventional graphite in that it is isotropic and has a micro particle structure, creating a very strong and highly reliable material with a small variation. This isotropic graphite material resolves the problems associate with conventional anisotropic graphite.



## **Manufacturing Process**



## ΤΟΥΟ ΤΛΝΟΟ

## **Application**

Toyo Tanso's special graphite products are highly regarded for their excellent performance and reliability and are used across a wide range of fields that are essential in our everyday lives. In the environmental and energy industry, our products are used for solar cell manufacturing, atomic power and aerospace applications. In the electronics industry, we provide materials for various manufacturing process such as polycrystalline silicon and single crystal silicon, white LEDs, and high-frequency device. Basic applications of our products include industrial furnaces, continuous casting dies such as those for copper alloys, optical fibers, and EDM electrodes for mold manufacture.

## Environment and Energy

- Solar Cell and Wafer Manufacturing
- Atomic Power: High Temperature Gas Cooled Reactor, Nuclear Fusion
- Fluorine Electrolysis
- Fuel Cells
- Aerospace





Core component for High Temperature Gas-cooled Reactor \* Photographs provided by the Japan Atomic Energy Agency



Nuclear Fusion Reactor Plasma First Wall \* Photographs provided by National Institutes for Quantum and Radiological Science and Technology







## Electronics

 Silicon Semi-conductor
 Manufacturing Applications Polycrystalline silicon manufacture Single crystal silicon manufacturing equipment Susceptors for epitaxial growth Plasma CVD electrodes Ion implantation Hermetic sealing jigs

Reflector

Sealing Jigs




Single crystal silicon manufacturing equipment

Crucible











## Electronics

- Compound Semi-conductor Manufacturing Applications Crystal Manufacturing Equipment Parts MOCVD Susceptors
- LCD Panel Manufacturing Applications Heater Panels Electrode for plasma Etching
- Hard Disk Manufacturing Applications
   Sputtering Targets



MOCVD susceptor



Pancake susceptor





 Continuous Casting Dies Mandrels

Industrial Furnace

Vacuum Evaporation

Gas Analysis Crucibles

Manufacturing Applications

Hot Press
 Dies
 Punch
 Sleeves
 Spacers

Heaters

Crucibles

• Optical Fiber

EDM Electrodes

Heaters Muffle Tube

Trays

- Hot Press Mold (Cut Model)

Heater



Continuous Casting Dies



Vacuum Evaporation Crucibles









EDM Electrodes





## **Property Data**

## Typical Properties

Grade	Bulk Density	Hardness	Electrical Resistivity	Flexural Strength	Compressive Strength	Tensile Strength	Young's Modulus	Coefficient of Thermal Expansion	Thermal Conductivity	Standard Size
	Mg/m <sup>3</sup>	HSD	µΩ∙m	MPa	MPa	MPa	GPa	10 <sup>-6</sup> /K	W/(m⋅K)	(mm)
IG-11	1.77	51	11.0	39	78	25	9.8	4.5	120	305 x 620 x 1000 ø585 x 1050
IG-12	1.78	55	12.5	39	88	28	10.8	4.7	100	305 x 620 x 1000 ø585 x 1050
IG-15	1.90	60	9.5	54	103	29	11.8	4.8	140	230 x 620 x 1000
IG-19	1.75	60	17.0	38	88	25	9.5	4.6	80	ø400 x 900 305 x 620 x 1000
IG-43	1.82	55	9.2	54	90	37	10.8	4.8	140	300 x 540 x 850
IG-45	1.88	55	9.0	60	110	40	12.0	4.9	140	300 x 540 x 850
IG-56	1.77	57	12.2	43	88	27	10.3	4.7	100	1050 x 1050 x 450 ø740 x 730
IG-70	1.83	58	10.0	47	103	31	11.8	4.6	130	305 x 620 x 1000 ø460 x 1050
ISEM-1	1.68	45	13.5	36	69	20	8.8	4.2	90	305 x 620 x 1000
ISEM-2	1.78	55	11.0	41	83	25	9.8	4.6	120	305 x 620 x 1000
ISEM-3	1.85	60	10.0	49	103	29	11.8	5.0	130	305 x 620 x 1000
ISEM-8	1.78	63	13.4	52	106	34	10.1	5.6	90	305 x 620 x 1050
ISO-63	1.78	76	15.0	65	135	46	12.0	5.6	70	230 x 540 x 1000
ISO-68	1.82	80	15.5	76	172	54	13.2	5.6	70	230 x 540 x 1000
TTK-4	1.78	72	14.0	73	135	49	10.9	5.0	90	210 x 510 x 950
TTK-5	1.78	80	15.5	80	150	53	11.6	5.7	80	210 x 510 x 950
TTK-8	1.77	78	15.0	80	155	55	12.0	5.3	80	100 x 400 x 700
TTK-9	1.77	90	18.0	92	180	67	13.0	5.8	70	100 x 400 x 700
SIC-6	1.85	60	10.0	49	103	29	11.8	5.0	130	305 x 620 x 1000
SIC-12	1.77	65	14.1	47	93	29	10.8	5.0	80	305 x 620 x 1000
HPG-51	1.78	73	14.3	75	140	50	11.0	5.1	90	210 x 510 x 950
HPG-53	1.78	81	15.7	80	156	55	11.8	5.8	80	210 x 510 x 950
HPG-59	1.91	88	13.5	100	210	74	12.7	5.7	95	100 x 500 x 950
HPG-81	1.77	80	15.1	83	161	58	12.2	5.2	80	100 x 400 x 700
HPG-83	1.77	92	18.2	96	187	70	13.3	5.9	70	100 x 400 x 700

\* The figures above are typical values, and are not guaranteed.

\* The measurement temperature range for the coefficient of thermal expansion is 350 to 450°C. \* Unit conversion:  $\mu\Omega \cdot m = \mu\Omega \cdot cm \times 0.01$  MPa=kgf/cm<sup>2</sup> × 0.098 GPa=kgf/mm<sup>2</sup> × 0.0098 W/(m·K)=kcal/h·m·°C × 1.16

\* There are other product sizes in addition to those described above. Contact Toyo Tanso for details

## Impurity Analysis Example

Unit: mass ppm Content Content Measurement Measurement Element High Purity Element Ultra High High Purity Ultra High Regular Regular Method Method Purity Graphite Graphite Graphite Purity Graphite Graphite Graphite Li <0.001 <0.001 < 0.03 **ICP-MS** V < 0.001 0.018 40 **ICP-MS** ICP-MS В 0.10 0.15 3 **ICP-MS** Cr < 0.004 0.006 <0.3 Na <0.002 < 0.002 <0.5 ICP-MS Mn < 0.001 <0.001 <0.2 ICP-MS Mg < 0.001 0.004 0.2 ICP-MS Fe <0.02 0.06 26 ICP-MS AI < 0.001 0.012 14 **ICP-MS** Со < 0.001 <0.001 <0.3 **ICP-MS** Si 2 UV Ni ICP-MS < 0.1 <0.1 < 0.001 0.006 4 0.04 2 Κ < 0.03 FL-AAS Cu <0.002 < 0.002 <1 ICP-MS Ca <0.01 0.08 6 FL-AAS Zn <0.002 < 0.002 <0.6 ICP-MS Ti < 0.001 < 0.001 33 ICP-MS Pb <0.001 < 0.001 <1 **ICP-MS** 

\* The figures above are examples of actual measurement, and are not guaranteed.
\* ICP-MS: Inductively Coupled Plasma Mass Spectrometer, FL-AAS: Flameless Atomic Absorption Spectrometer, UV: Absorption Spectrophotometer.

\* The impurity content of regular graphite is approximately 400 mass ppm; however, a higher purity is required for applications such as semi-conducting industries. At Toyo Tanso, we can use a high temperature halogen treatment to purify the graphite to the mass ppm levels requested by our customers.

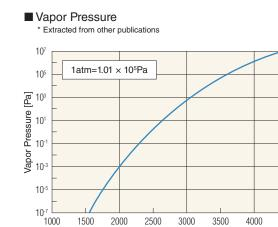
4500

## Chemical Properties

Initial Reaction Temperatures With Various Substances

*	Extracted	from	other	publications

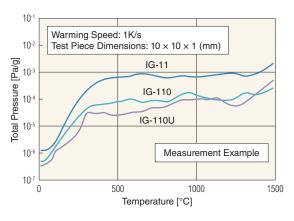
Reacant	Initial Reaction Temperature	Compound of Reaction
Aluminum	800°C	Al <sub>4</sub> C <sub>3</sub>
Boron	1600°C	B4C
Iron	600 to 800°C	Fe₃C
Sodium	400 to 450°C	C <sub>64</sub> Na Intercalation compound (when O <sub>2</sub> is present)
Cobalt	218°C	CoC, Co <sub>3</sub> C
Molybdenum	700°C	Mo <sub>2</sub> C
Nickel	1310°C	NI Carbonizing in Ni
Silicon	1150°C	SiC
Copper	—	
Magnesium	—	
Lead	—	
Tin	—	
Tungsten	1400°C	W2C, WC (in hydrogen)
Potassium	300°C	C <sub>8</sub> K Other intercalation compounds
Lithium	500°C	Li <sub>2</sub> C <sub>2</sub>
Beryllium	900°C	Be <sub>2</sub> C (in a vacuum or He)
Boron oxide	1200°C	CO, B
Vanadium oxide (V)	438°C	CO, V
Iron oxide (III)	485°C	CO, Fe
Titanium oxide (IV)	930°C	CO, Ti, TiC
Silicon dioxide	1250°C	CO, Si, SiC
Alumina	1280°C	CO, AI, Al <sub>4</sub> C <sub>3</sub>
Beryllium oxide	960°C	CO, Be, Be <sub>2</sub> C
Magnesium oxide	1350°C	CO, Mg
Zirconium oxide (IV)	1300°C	CO, Zr, ZrC



Graphite is an extremely stable material in temperatures under 2,200°C. However, the vapor pressure increases in higher temperatures and high vacuums, so caution must be exercised with regard to the accelerated wearing of graphite.

Temperature [°C]

## ■ Thermal Desorption Spectrum (TDS)



Graphite emits absorbed gas when in high temperatures. Some applications such as semi-conducting industries must use highly purified or ultra highly purified graphite, which emits less gas.

## Reactivity With Various Atmosphere/Gas species \* Extracted from other publications

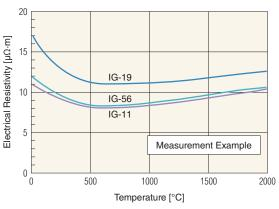
Atmosphere/ Initial Reaction Temperatures/ Gaseous species Reaction Temperatures		Genesis phenomenon or Produced Compound	Remarks
Air	420 to 460°C	Oxidation/CO, CO2	Approx. 100°C higher in case of high purity graphite
Oxygen (O2)	420 to 460°C	Oxidation/CO, CO2	React with atomic oxygen at normal temperature
Steam (H <sub>2</sub> O)	Approx. 650°C	Oxidation/CO, CO <sub>2</sub> , H <sub>2</sub>	
Carbon dioxide (CO2)	Approx. 900°C	Oxidation/CO	
Hydrogen (H2)	Approx. 700°C	Methanation/CH4	Produce C <sub>2</sub> H <sub>2</sub> , C <sub>2</sub> H <sub>4</sub> , C <sub>2</sub> H <sub>6</sub> or so at more high temperature
Nitrogen (N2)	Inert at more than room temperature	Sublimation	Produce CyanogenC2N2 during discharge and in 2700°C high pressure N2 atmosphere
Chlorine (Cl <sub>2</sub> )	Inert at more than room temperature	Sublimation	Produce intercalation compound in a lower temperature than 0°C
Fluorine (F2)	420 to 1900°C	Fluorination/CF	Produce CF <sub>4</sub> , C <sub>2</sub> F <sub>6</sub> or so up to temperature
Argon (Ar)	Inert at any temperature	Sublimation	
Vacuum	_	Sublimation	In the higher temperature and vacuum atmosphere, the easier sublimate

In an oxidizing atmosphere, graphite reacts with oxygen at a relatively low temperature. However, in a non-oxidizing atmosphere, graphite is chemically and thermally and extremely stable material, enabling a broad range of applications.

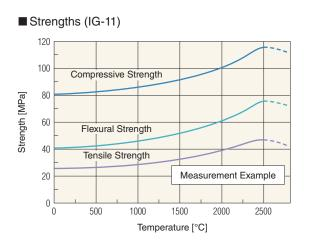
## **Property Data**

High Temperature Properties

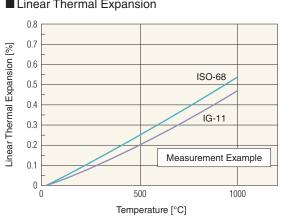




Since thermal characteristics differ from grade to grade, the coefficient of electrical resistivity must be carefully studied when selecting a grade for a heating element.



An unparalleled characteristic of graphite, which makes it indispensable in high temperature applications, is that as the temperature rises (up to 2,500°C), the strength also increases. Strength reaches levels approximately double those at room temperature.



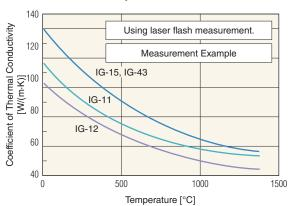
## Lead Aluminum Copper Stainless Iron Glass Graphite 0 10 20 30

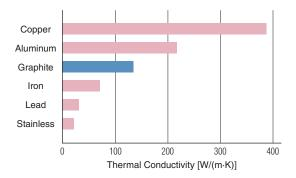
Compared with general metals, the coefficient of thermal expansion for graphite is extremely low. As a result, when used in high temperature applications, the dimensional accuracy is very stable.

Coefficient of Thermal Expansion [10<sup>-6</sup>/K]

Reference: Linear Thermal Expansion (%)  $\times$  10<sup>-2</sup> Coefficient of (10-6/K) Thermal Expansion Temperature Difference (°C)

## Thermal Conductivity

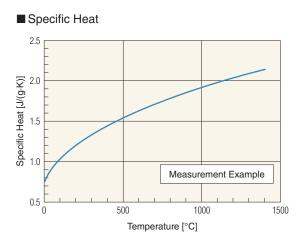




The thermal conductivity of graphite is fairly high, while the coefficient of thermal expansion is very low. These characteristics contribute to its superior thermal shock resistance. The relationship between thermal conductivity and electrical resistivity of graphite in room temperature is indicated below.

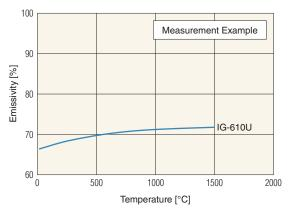
 $0.13 \times 10^{4}$ Thermal Conductivity [W/(m·K)] Electrical Resistivity (μΩ·m)

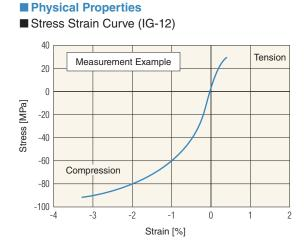
## Linear Thermal Expansion



Due to the anisotropic nature of its crystals, the specific heat of graphite at room temperature stays at 1/3 of that of general solids. The specific heat value is essential in various thermodynamic functions. At high temperatures, specific heat values are similar regardless of the graphite grades.

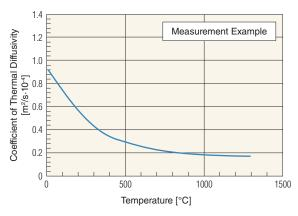
## Emissivity





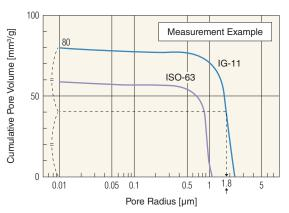
Graphite generally shows elastic-plastic deformation. The fracture behavior is different under tension and under compression, so caution must be exercised.

## Coefficient of Thermal Diffusivity



This chart shows that the higher the temperature rises, the faster the heat is transmitted. The thermal diffusivity of graphite is superior to other materials.

### Pore Distribution Curve



This shows the pore distribution through the mercury penetration method. The pore distribution has a close relationship with gas permeability and other unique properties of graphite. The halfway position of the cumulative pore volume indicates the average pore radius.

Example: For IG-11  $80/2 = 40 \text{ mm}^3/\text{g} \rightarrow 1.8 \text{ }\mu\text{m}$ 

## Machining

## Surface Roughness Standards

Since carbon products are porous, it is difficult to obtain a surface finish that is equivalent to metal. The table on the right shows the correspondence of the "Surface Finish Symbol" and surface roughness standards, Ry & Ra & Rz.

## Surface Roughness Standards

-							
Finish Symbol (For reference)	Machining	g Surface R for Carbon	oughness	Finishing Method	Machining Surface Roughness for Metal		
(For relefence)	Ry	Ra	Rz	Method	Ry	Ra	Rz
	√Ry3	0.75	$\sqrt{\text{Rz3}}$	Honing Lapping	√ <b>Ry0.8</b>	0.2	√Rz0.8
	√Ry12	3.0	$\sqrt{Rz12}$	Grinder, Lathe Miller	√ <b>Ry6.3</b>	1.6	√Rz6.3
$\nabla$	√Ry35	8.75	$\sqrt{Rz35}$	Lathe Miller	$\sqrt{\text{Ry25}}$	6.3	$\sqrt{Rz25}$
$\bigtriangledown$	√ <b>Ry10</b> 0	25	√Rz100	Lathe Miller	√Ry100	25	√Rz100
~	No particular standard			Saw Machine	No particular standard		

\* 3.0/means that Ra 3.0 micro miter is the maximum.

## Machining Dimension Tolerance

If the tolerance is not specified on the customer drawing, apply the intermediate grade of JIS B 0405.

### Dimension Tolerance Standards

Unit: mm

Nominal Dim	ension Category	Tolerance				
0.5 or more	6 or less	±0.1				
Exceeding 6	30 or less	±0.2				
Exceeding 30	120 or less	±0.3				
Exceeding 120	400 or less	±0.5				
Exceeding 400	1000 or less	±0.8				
Exceeding 1000	2000 or less	±1.2				

\* The above information can be applied when graphite is machined by Toyo Tanso in Japan.

Toyo Tanso has a wide range of carbon and graphite grades available to meet your requirements. Before actually using one of our products, please be sure to contact our sales department to consult on selecting the most appropriate grade.